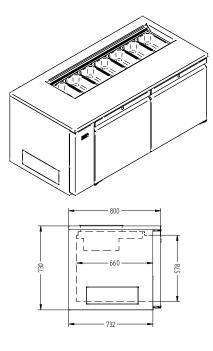
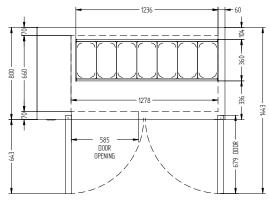
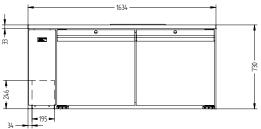
## **HE2RSSBA**

CATEGORY	FOODSERVICE UPRIGHTS
RANGE	Emerald
UNIT	REFRIGERATOR
TYPE	REMOTE
DOORS	2









SPECIFICATIONS	
CAPACITY LITRES	610
TEMPERATURE	1°C / 4°C
DIMENSIONS - W X D X H (ON 150 MM H LEGS)	1634 W x 800 D x 880 H
WEIGHT UNPACKED (KG)	150
STANDARD INCLUSIONS ***	
DOOR TYPE	Standard: SD (Solid Door) Optional: DR (Drawer)
FINISH (INTERIOR AND EXTERIOR EXCLUDING REAR AND UNDER)	SS (Stainless Steel)
SHELVES/DOOR	1
BLOWN AIRWELL (100MM DEEP 1/3 PANS INCLUDED)	7 X 1/3 PANS
ELECTRICAL	
POWER SUPPLY	10 amp
FRIDGE MODELS RUNNING AMPS	0.5
GAS TYPE	
REFRIGERANT FRIDGE MODELS	R404a
REFRIGERATION WATTAGES FOR REMOTE UNITS	
FRIDGE MODELS - SOLID DOOR BA	750 @ -10°C SST



\*\*\* For **OPTIONS** refer to the current Williams Price Guide

williams-refrigeration.com.au